
Cree® XLamp® MT-G EasyWhite® LEDs



PRODUCT DESCRIPTION

The XLamp® MT-G EasyWhite® LED maximizes lumen density, eliminates chromaticity binning and enables luminaire and bulb manufacturers to deliver consistent color and high-efficacy light output in a new, compact, multi-die package. XLamp MT-G EasyWhite LEDs can reduce LED-to-LED color variation to within a 2-step MacAdam ellipse, 94% smaller than the total area of the corresponding ANSI C78.377 color region.

The XLamp MT-G EasyWhite LED is the perfect choice for lighting applications where high luminous flux output is required from a single, small point source. Example applications include: LED retrofit bulbs, commercial/retail display spotlights, and other indoor general illumination applications.

FEATURES

- Cree EasyWhite color temperatures from 2700 K to 5000 K CCT
- Wide range of operating power up to 25 W
- · 85 °C binning and characterization
- Two voltage options: 6 V, 36 V
- Low effective thermal resistance: 1.5 °C/W
- High lumen density
- · Wide viewing angle: 120°
- 80-minimum CRI at 2700 K and 3000 K CCT
- 85- and 90-minimum CRI available in 2700 K and 3000 K CCT
- · Electrically neutral thermal path
- RoHS and REACh compliant
- UL® recognized component (E349212)

APPLICATIONS

- MR, PAR and other directional retrofit bulbs
- Commercial/residential directional lighting
- · General illumination

TABLE OF CONTENTS

Characteristics2
Flux Characteristics, EasyWhite® Order
Codes and Bins - 6 V3
Flux Characteristics, EasyWhite® Order
Codes and Bins - 36 V 5
Relative Spectral Power Distribution 7
Relative Luminous Flux vs. Junction
Temperature 7
Electrical Characteristics 8
Relative Luminous Flux vs. Current 9
Typical Spatial Distribution10
Performance Groups - Brightness 10
Performance Groups - Chromaticity 11
Cree EasyWhite® Color Temperatures
Plotted on the 1931 CIE Curve 12
Bin and Order Code Formats12
Reflow Soldering Characteristics 13
Notes14
Mechanical Dimensions16
Tape and Reel17
Packaging18







CHARACTERISTICS

Characteristics	Unit	Minimum	Typical	Maximum
Viewing angle (FWHM)	degrees		120	
ESD withstand voltage (HBM per Mil-Std-883D)	V			8000
Effective thermal resistance, junction to solder point	°C/W		1.5	
LED junction temperature	°C			150
DC forward current (6 V)	mA		1100	4000
DC forward current (36 V)	mA		185	700
Forward voltage (6 V, 1100 mA, 85 °C)	V		5.6	6.7
Forward voltage (36 V, 185 mA, 85 °C)	V		33.5	40.2
Temperature coefficient of voltage (6 V)	mV/°C		-4.5	
Temperature coefficient of voltage (36 V)	mV/°C		-27	
Reverse voltage (6 V)	V			-5
Reverse current (6V, 36 V)	mA			0.1



FLUX CHARACTERISTICS, EASYWHITE $^{\circ}$ ORDER CODES AND BINS - 6 V (I_F = 1100 mA, T_J = 85 °C)

The following tables provide order codes for 6-volt XLamp MT-G EasyWhite LEDs. For a complete description of the order code nomenclature, please reference page 12 of this document.

Color	сст	Minimum Luminous Flux @ 1100 mA		2-Step		2-Step	4-Step	
Color	Range	Group	Flux (lm) @ 85 °C	Flux (lm) @ 25 °C*	Chromaticity Region	Order Code	Chromaticity Region	Order Code
		H0	560	642		MTGEZW-00-0000-0B00H050H		MTGEZW-00-0000-0B00H050F
	5000 K	J0	600	688	50H	MTGEZW-00-0000-0B00J050H	50F	MTGEZW-00-0000-0B00J050F
		K0	650	745		MTGEZW-00-0000-0B00K050H		MTGEZW-00-0000-0B00K050F
		F0	480	550		MTGEZW-00-0000-0B00F040H		MTGEZW-00-0000-0B00F040F
	4000 K	G0	520	596	40H	MTGEZW-00-0000-0B00G040H	40F	MTGEZW-00-0000-0B00G040F
	4000 K	H0	560	642	4UFI	MTGEZW-00-0000-0B00H040H	40F	MTGEZW-00-0000-0B00H040F
		J0	600	688		MTGEZW-00-0000-0B00J040H		MTGEZW-00-0000-0B00J040F
	2500 K	E0	440	504		MTGEZW-00-0000-0B00E035H		MTGEZW-00-0000-0B00E035F
		F0	480	550	35H	MTGEZW-00-0000-0B00F035H	255	MTGEZW-00-0000-0B00F035F
Standard CRI	3500 K	G0	520	596	3311	MTGEZW-00-0000-0B00G035H	35F	MTGEZW-00-0000-0B00G035F
		H0	560	642		MTGEZW-00-0000-0B00H035H		MTGEZW-00-0000-0B00H035F
		E0	440	504		MTGEZW-00-0000-0B00E030H		MTGEZW-00-0000-0B00E030F
	3000 K	F0	480	550	30H	MTGEZW-00-0000-0B00F030H	30F	MTGEZW-00-0000-0B00F030F
	3000 K	G0	520	596	зип	MTGEZW-00-0000-0B00G030H	30F	MTGEZW-00-0000-0B00G030F
		H0	560	642		MTGEZW-00-0000-0B00H030H		MTGEZW-00-0000-0B00H030F
		D0	400	458		MTGEZW-00-0000-0B00D027H		MTGEZW-00-0000-0B00D027F
	2700 K	E0	440	504	27H	MTGEZW-00-0000-0B00E027H	27F	MTGEZW-00-0000-0B00E027F
	2700 K	F0	480	550	2/11	MTGEZW-00-0000-0B00F027H	2/1	MTGEZW-00-0000-0B00F027F
		G0	520	596		MTGEZW-00-0000-0B00G027H		MTGEZW-00-0000-0B00G027F
		D0	400	458		MTGEZW-00-0000-0B0PD030H		MTGEZW-00-0000-0B0PD030F
	3000 K	E0	440	504	30H	MTGEZW-00-0000-0B0PE030H	30F	MTGEZW-00-0000-0B0PE030F
85 CRI Minimum		F0	480	550		MTGEZW-00-0000-0B0PF030H		MTGEZW-00-0000-0B0PF030F
	2700 K	D0	400	458	27H	MTGEZW-00-0000-0B0PD027H	27F	MTGEZW-00-0000-0B0PD027F
	2700 K	E0	440	504	2/11	MTGEZW-00-0000-0B0PE027H	2/1	MTGEZW-00-0000-0B0PE027F

- Cree maintains a tolerance of ±7% on flux and power measurements, ±0.005 on chromaticity (CCx, CCy) measurements and ±2 on CRI measurements. See the Measurements section (page 14).
- Minimum CRI for Standard color temperatures 27F, 27H, 30F, 30H is 80.
- Minimum CRI for Standard color temperatures 35F, 35H, 40F, 40H is 77.
- Minimum CRI for Standard color temperature 50F, 50H is 75.
- Typical CRI for Standard color temperatures 35F, 35H, 40F, 40H is 80.
- Minimum CRI for 85 CRI Minimum is 85.
- Minimum CRI for 90 CRI Minimum is 90.
- * Flux values @ 25 °C are calculated and for reference only.



FLUX CHARACTERISTICS, EASYWHITE $^{\circ}$ ORDER CODES AND BINS - 6 V ($I_{\rm F}$ = 1100 mA, $T_{\rm A}$ = 85 °C) - CONTINUED

Color	сст	Minimum Luminous Flux CCT @ 1100 mA				2-Step		4-Step		
Color	Range	Group	Flux (lm) @ 85 °C	Flux (lm) @ 25 °C*	Chromaticity Region	Order Code	Chromaticity Region	Order Code		
		C0	370	424	30H	MTGEZW-00-0000-0B0UC030H		MTGEZW-00-0000-0B0UC030F		
	3000 K	D0	400	458		MTGEZW-00-0000-0B0UD030H	30F	MTGEZW-00-0000-0B0UD030F		
90 CRI		E0	440	504		MTGEZW-00-0000-0B0UE030H		MTGEZW-00-0000-0B0UE030F		
Minimum		В0	340	390		MTGEZW-00-0000-0B0UB027H		MTGEZW-00-0000-0B0UB027F		
	2700 K	C0	370	424	27H	MTGEZW-00-0000-0B0UC027H	27F	MTGEZW-00-0000-0B0UC027F		
		D0	400	458		MTGEZW-00-0000-0B0UD027H		MTGEZW-00-0000-0B0UD027F		

- Cree maintains a tolerance of ±7% on flux and power measurements, ±0.005 on chromaticity (CCx, CCy) measurements and ±2 on CRI measurements. See the Measurements section (page 14).
- Minimum CRI for Standard color temperatures 27F, 27H, 30F, 30H is 80.
- Minimum CRI for Standard color temperatures 35F, 35H, 40F, 40H is 77.
- Minimum CRI for Standard color temperature 50F, 50H is 75.
- Typical CRI for Standard color temperatures 35F, 35H, 40F, 40H is 80.
- Minimum CRI for 85 CRI Minimum is 85.
- Minimum CRI for 90 CRI Minimum is 90.
- * Flux values @ 25 °C are calculated and for reference only.



FLUX CHARACTERISTICS, EASYWHITE $^{\circ}$ ORDER CODES AND BINS - 36 V (I_F = 185 mA, T_J = 85 $^{\circ}$ C)

The following table provide order codes for 36-volt XLamp MT-G EasyWhite LEDs. For a complete description of the order code nomenclature, please reference page 12 of this document.

Color	сст	Minimum Luminous Flux @ 185 mA					2-Step		4-Step
Color	Range	Group	Flux (lm) @ 85 °C	Flux (lm) @ 25 °C*	Chromaticity Region	Order Code	Chromaticity Region	Order Code	
	5000 K	H0	560	642		MTGEZW-00-0000-0N00H050H		MTGEZW-00-0000-0N00H050F	
		J0	600	688	50H	MTGEZW-00-0000-0N00J050H	50F	MTGEZW-00-0000-0N00J050F	
		K0	650	745		MTGEZW-00-0000-0N00K050H		MTGEZW-00-0000-0N00K050F	
		F0	480	550		MTGEZW-00-0000-0N00F040H		MTGEZW-00-0000-0N00F040F	
	4000 K	G0	520	596	40H	MTGEZW-00-0000-0N00G040H	40F	MTGEZW-00-0000-0N00G040F	
	4000 K	H0	560	642	4 0П	MTGEZW-00-0000-0N00H040H	401	MTGEZW-00-0000-0N00H040F	
		J0	600	688		MTGEZW-00-0000-0N00J040H		MTGEZW-00-0000-0N00J040F	
		E0	440	504		MTGEZW-00-0000-0N00E035H		MTGEZW-00-0000-0N00E035F	
	3500 K	F0	480	550	2511	MTGEZW-00-0000-0N00F035H	255	MTGEZW-00-0000-0N00F035F	
Standard CRI	3500 K	G0	520	596	35H	MTGEZW-00-0000-0N00G035H	35F	MTGEZW-00-0000-0N00G035F	
		H0	560	642		MTGEZW-00-0000-0N00H035H		MTGEZW-00-0000-0N00H035F	
		E0	440	504		MTGEZW-00-0000-0N00E030H		MTGEZW-00-0000-0N00E030F	
	3000 K	F0	480	550	30H	MTGEZW-00-0000-0N00F030H	30F	MTGEZW-00-0000-0N00F030F	
	3000 K	G0	520	596	зип	MTGEZW-00-0000-0N00G030H	30F	MTGEZW-00-0000-0N00G030F	
		H0	560	642		MTGEZW-00-0000-0N00H030H		MTGEZW-00-0000-0N00H030F	
		D0	400	458		MTGEZW-00-0000-0N00D027H		MTGEZW-00-0000-0N00D027F	
	2700 K	E0	440	504	27H	MTGEZW-00-0000-0N00E027H	27F	MTGEZW-00-0000-0N00E027F	
	2700 K	F0	480	550	2/Π	MTGEZW-00-0000-0N00F027H	2/F	MTGEZW-00-0000-0N00F027F	
		G0	520	596		MTGEZW-00-0000-0N00G027H		MTGEZW-00-0000-0N00G027F	
		D0	400	458		MTGEZW-00-0000-0B0PD030H		MTGEZW-00-0000-0B0PD030F	
	3000 K	E0	440	504	30H	MTGEZW-00-0000-0B0PE030H	30F	MTGEZW-00-0000-0B0PE030F	
85 CRI Minimum		F0	480	550		MTGEZW-00-0000-0B0PF030H		MTGEZW-00-0000-0B0PF030F	
	2700 K	D0	400	458	27H	MTGEZW-00-0000-0B0PD027H	27F	MTGEZW-00-0000-0B0PD027F	
	2700 K	E0	440	504	2/11	MTGEZW-00-0000-0B0PE027H	2/1	MTGEZW-00-0000-0B0PE027F	

- Cree maintains a tolerance of ±7% on flux and power measurements, ±0.005 on chromaticity (CCx, CCy) measurements and ±2 on CRI measurements. See the Measurements section (page 14).
- Minimum CRI for Standard color temperatures 27F, 27H, 30F, 30H is 80.
- Minimum CRI for Standard color temperatures 35F, 35H, 40F, 40H is 77.
- Minimum CRI for Standard color temperature 50F, 50H is 75.
- Typical CRI for Standard color temperatures 35F, 35H, 40F, 40H is 80.
- Minimum CRI for 85 CRI Minimum is 85.
- Minimum CRI for 90 CRI Minimum is 90.
- * Flux values @ 25 °C are calculated and for reference only.



FLUX CHARACTERISTICS, EASYWHITE® ORDER CODES AND BINS - 36 V (I_E = 185 mA, T_. = 85 °C) - CONTINUED

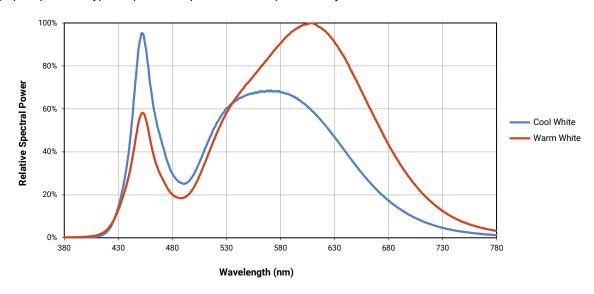
Color	ССТ	Minimum Luminous Flux @ 185 mA		2-Stan		4-Step		
Color	Range	Group		Flux (lm) @ 25 °C*	Chromaticity Region	Order Code	Chromaticity Region	Order Code
		C0	370	424	30H	MTGEZW-00-0000-0B0UC030H		MTGEZW-00-0000-0B0UC030F
	3000 K	D0	400	458		MTGEZW-00-0000-0B0UD030H	30F	MTGEZW-00-0000-0B0UD030F
90 CRI		E0	440	504		MTGEZW-00-0000-0B0UE030H		MTGEZW-00-0000-0B0UE030F
Minimum	2700 K	В0	340	390		MTGEZW-00-0000-0B0UB027H		MTGEZW-00-0000-0B0UB027F
		C0	370	424	27H	MTGEZW-00-0000-0B0UC027H	27F	MTGEZW-00-0000-0B0UC027F
		D0	400	458		MTGEZW-00-0000-0B0UD027H		MTGEZW-00-0000-0B0UD027F

- Cree maintains a tolerance of ±7% on flux and power measurements, ±0.005 on chromaticity (CCx, CCy) measurements and ±2 on CRI measurements. See the Measurements section (page 14).
- Minimum CRI for Standard color temperatures 27F, 27H, 30F, 30H is 80.
- Minimum CRI for Standard color temperatures 35F, 35H, 40F, 40H is 77.
- Minimum CRI for Standard color temperature 50F, 50H is 75.
- Typical CRI for Standard color temperatures 35F, 35H, 40F, 40H is 80.
- Minimum CRI for 85 CRI Minimum is 85.
- Minimum CRI for 90 CRI Minimum is 90.
- * Flux values @ 25 °C are calculated and for reference only.



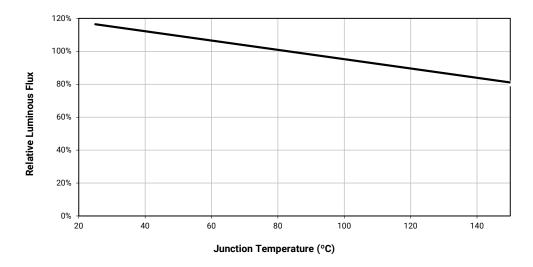
RELATIVE SPECTRAL POWER DISTRIBUTION (6 V, 1100 mA; 36 V, 185 mA; T,= 85 °C)

The following graph represents typical spectral output of the XLamp MT-G EasyWhite LED.



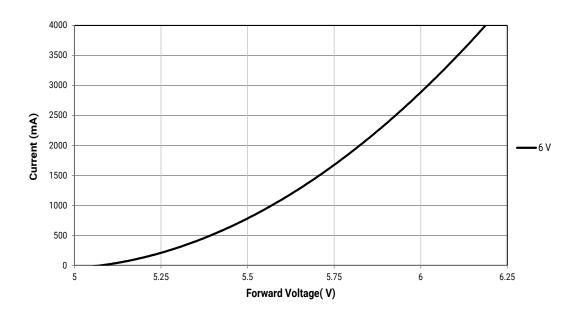
RELATIVE LUMINOUS FLUX VS. JUNCTION TEMPERATURE (6 V, 1100 mA; 36 V, 185 mA)

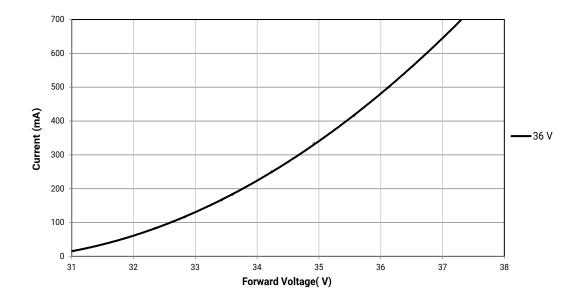
The following graph represents typical performance of the XLamp MT-G EasyWhite LED.





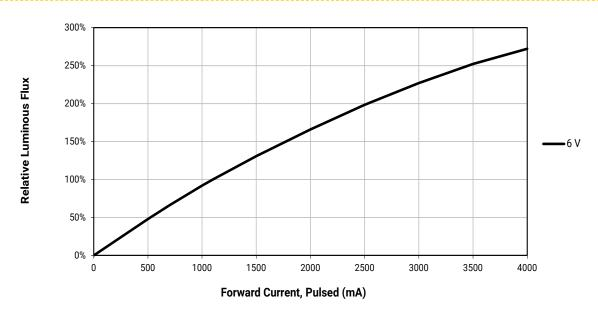
ELECTRICAL CHARACTERISTICS (T₁ = 85 °C)

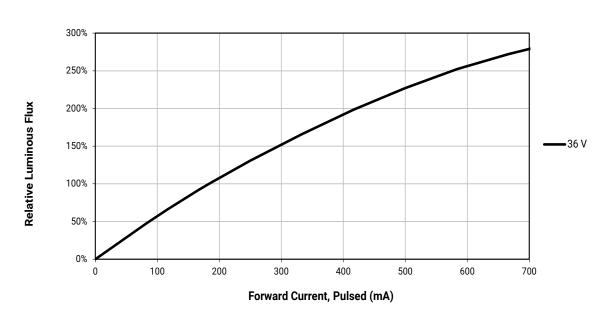






RELATIVE LUMINOUS FLUX VS. CURRENT (T, = 85 °C)

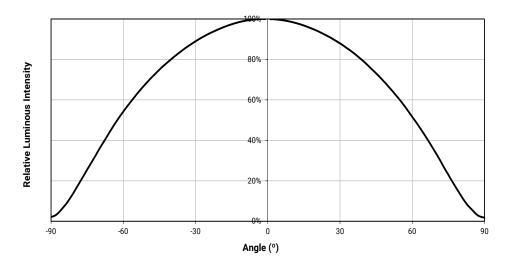






TYPICAL SPATIAL DISTRIBUTION

The following graph represents typical performance of the XLamp MT-G EasyWhite LED.



PERFORMANCE GROUPS - BRIGHTNESS (T, = 85 °C)

XLamp MT-G EasyWhite LEDs are tested for luminosity and placed into one of the following bins.

Group Code	Min. Luminous Flux @ 1100 mA, 6 V; @185 mA, 36 V	Max. Luminous Flux @ 1100 mA, 6 V; @185 mA, 36 V
A0	310	340
В0	340	370
C0	370	400
D0	400	440
E0	440	480
F0	480	520
G0	520	560
H0	560	600
J0	600	650
K0	650	700



PERFORMANCE GROUPS - CHROMATICITY (T_J = 85 °C)

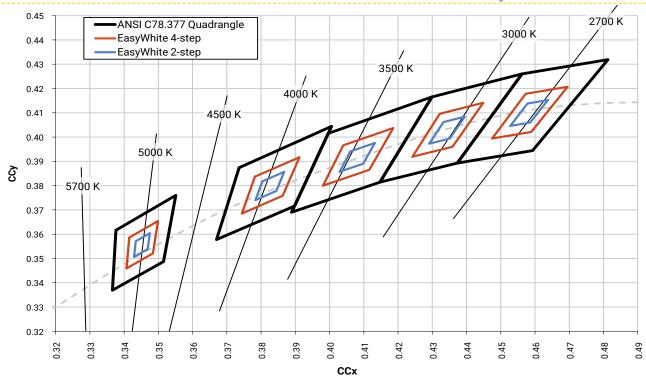
 $XLamp\ MT-G\ EasyWhite\ LEDs\ are\ tested\ for\ chromaticity\ and\ placed\ into\ one\ of\ the\ regions\ defined\ by\ the\ following\ bounding\ coordinates.$

EasyW	EasyWhite® Color Temperatures – 4-Step						
Code	CCT	х	у				
		0.3407	0.3459				
50F	5000 K	0.3415	0.3586				
JUF	5000 K	0.3499	0.3654				
		0.3484	0.3521				
		0.3744	0.3685				
40F	4000 K	0.3782	0.3837				
40F	4000 K	0.3912	0.3917				
		0.3863	0.3758				
	3500 K	0.3981	0.3800				
35F		0.4040	0.3966				
335		0.4186	0.4037				
		0.4116	0.3865				
		0.4242	0.3919				
30F	3000 K	0.4322	0.4096				
301	3000 K	0.4449	0.4141				
		0.4359	0.3960				
		0.4475	0.3994				
27F	2700 K	0.4573	0.4178				
2/F	2700 K	0.4695	0.4207				
		0.4589	0.4021				

EasyW	EasyWhite® Color Temperatures – 4-Step						
Code	ССТ	х	у				
		0.3429	0.3507				
50H	5000 K	0.3434	0.3571				
SUFI	5000 K	0.3475	0.3604				
		0.3469	0.3539				
		0.3784	0.3741				
40H	4000 K	0.3804	0.3818				
4 0П	4000 K	0.3867	0.3857				
		0.3844	0.3778				
	3500 K	0.4030	0.3857				
35H		0.4061	0.3941				
3311		0.4132	0.3976				
		0.4099	0.3890				
		0.4291	0.3973				
30H	3000 K	0.4333	0.4062				
3011	3000 K	0.4395	0.4084				
		0.4351	0.3994				
		0.4528	0.4046				
27H	2700 K	0.4578	0.4138				
2/П	2700 K	2700 K 0.4638					
		0.4586	0.4060				

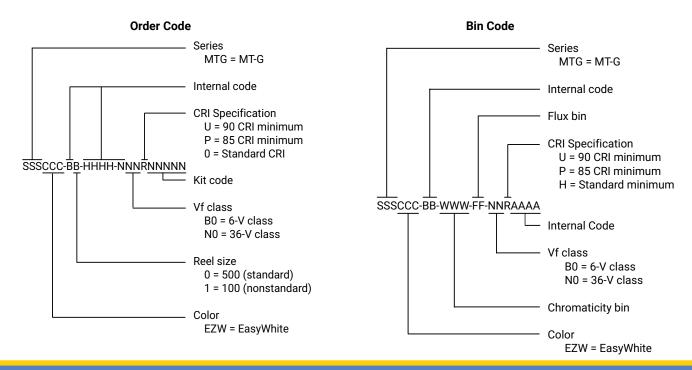
CREE 💠





BIN AND ORDER CODE FORMATS

Bin codes and order codes are configured as follows:

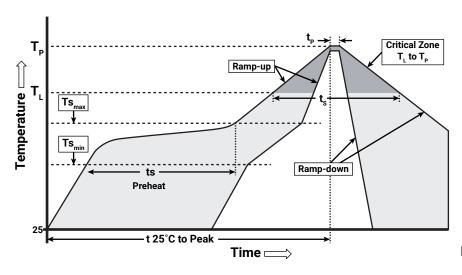




REFLOW SOLDERING CHARACTERISTICS

In testing, Cree has found XLamp MT-G EasyWhite LEDs to be compatible with JEDEC J-STD-020C, using the parameters listed below. As a general guideline, Cree recommends that users follow the recommended soldering profile provided by the manufacturer of the solder paste used, and therefore it is the lamp or luminaire manufacturer's responsibility to determine applicable soldering requirements.

Note that this general guideline may not apply to all PCB designs and configurations of reflow soldering equipment.



IPC/JEDEC J-STD-020C

Profile Feature	Lead-Free Solder
Average Ramp-Up Rate (Ts _{max} to Tp)	1.2 °C/second
Preheat: Temperature Min (Ts _{min})	120 °C
Preheat: Temperature Max (Ts _{max})	170 °C
Preheat: Time (ts _{min} to ts _{max})	65-150 seconds
Time Maintained Above: Temperature (T_L)	217 °C
Time Maintained Above: Time (t _L)	45-90 seconds
Peak/Classification Temperature (Tp)	235 - 245 °C
Time Within 5 °C of Actual Peak Temperature (tp)	20-40 seconds
Ramp-Down Rate	1 - 6 °C/second
Time 25 °C to Peak Temperature	4 minutes max.

Note: All temperatures refer to the topside of the package, measured on the package body surface.



NOTES

Measurements

The luminous flux, radiant power, chromaticity, forward voltage and CRI measurements in this document are binning specifications only and solely represent product measurements as of the date of shipment. These measurements will change over time based on a number of factors that are not within Cree's control and are not intended or provided as operational specifications for the products. Calculated values are provided for informational purposes only and are not intended or provided as specifications.

Pre-Release Qualification Testing

Please read the LED Reliability Overview for details of the qualification process Cree applies to ensure long-term reliability for XLamp LEDs and details of Cree's pre-release qualification testing for XLamp LEDs.

Lumen Maintenance

Cree now uses standardized IES LM-80-08 and TM-21-11 methods for collecting long-term data and extrapolating LED lumen maintenance. For information on the specific LM-80 data sets available for this LED, refer to the public LM-80 results document.

Moisture Sensitivity

Cree recommends keeping XLamp LEDs in the provided, resealable moisture-barrier packaging (MBP) until immediately prior to soldering. Unopened MBPs that contain XLamp LEDs do not need special storage for moisture sensitivity.

Once the MBP is opened, XLamp MT-G EasyWhite LEDs may be stored as MSL 1 per JEDEC J-STD-033, meaning they have unlimited floor life in conditions of \leq 30 °C/85% relative humidity (RH). Regardless of storage condition, Cree recommends sealing any unsoldered LEDs in the original MBP.

RoHS Compliance

The levels of RoHS restricted materials in this product are below the maximum concentration values (also referred to as the threshold limits) permitted for such substances, or are used in an exempted application, in accordance with EU Directive 2011/65/EC (RoHS2), as implemented January 2, 2013. RoHS Declarations for this product can be obtained from your Cree representative or from the Product Ecology section of the Cree website.

REACh Compliance

REACh substances of very high concern (SVHCs) information is available for this product. Since the European Chemical Agency (ECHA) has published notice of their intent to frequently revise the SVHC listing for the foreseeable future, please contact a Cree representative to insure you get the most up-to-date REACh SVHC Declaration. REACh banned substance information (REACh Article 67) is also available upon request.

UL® Recognized Component

This product meets the requirements to be considered a UL Recognized Component with Level 4 enclosure consideration. The LED package or a portion thereof has been investigated as a fire and electrical enclosure per ANSI/UL 8750.



NOTES - CONTINUED

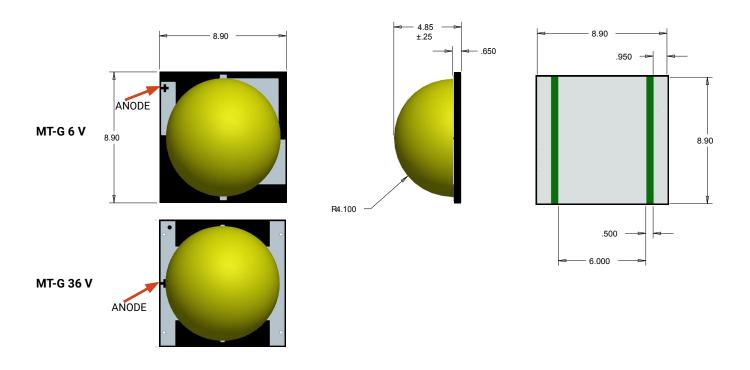
Vision Advisory

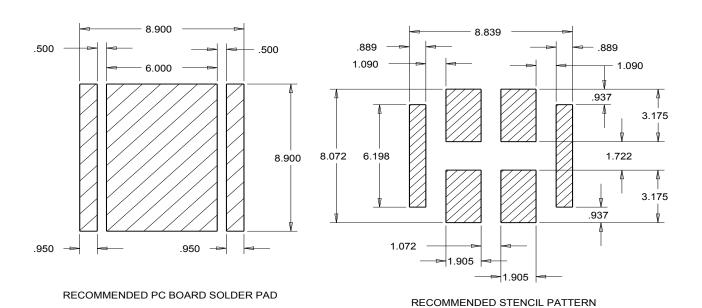
WARNING: Do not look at an exposed lamp in operation. Eye injury can result. For more information about LEDs and eye safety, please refer to the LED Eye Safety application note.

CREE **≑**

MECHANICAL DIMENSIONS

All measurements are ±.25 mm unless otherwise indicated.





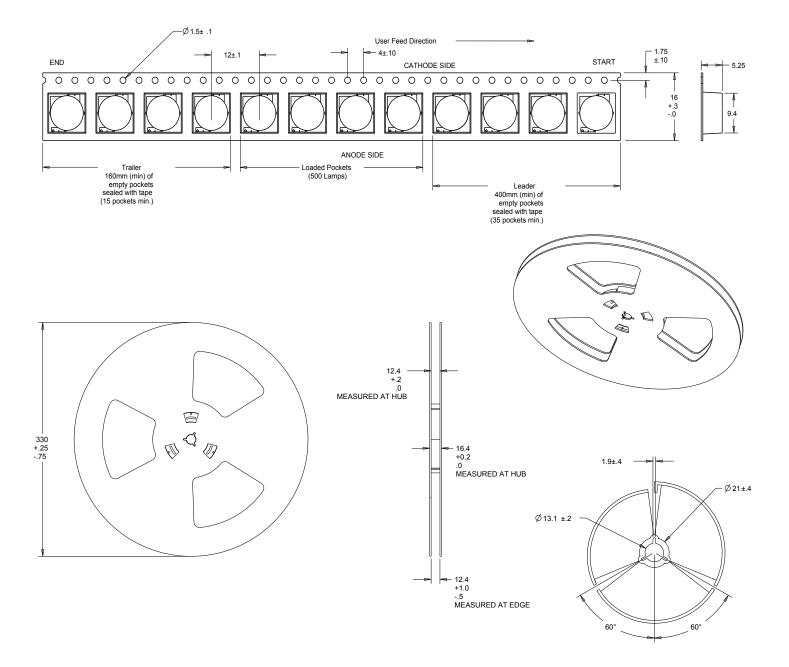
Copyright © 2011-2017 Cree, Inc. All rights reserved. The information in this document is subject to change without notice. Cree®, XLamp® and EasyWhite® are registered trademarks and the Cree logo is a trademark of Cree, Inc. UL® and the UR logo are registered trademarks of UL LLC.



TAPE AND REEL

All Cree carrier tapes conform to EIA-481D, Automated Component Handling Systems Standard.

All dimensions in mm.





PACKAGING

