


Cree® PLCC4 3 in 1 SMD LED CLV1A-FKB Data Sheet

Cree PLCC full-color LEDs offer high-intensity light output and a wide viewing angle in an industry-standard package. Designed to work in a wide array of environmental conditions, Cree PLCC full-color LEDs are suited for indoor video screen, decorative lighting and amusement applications.



FEATURES

- Size (mm): 3.2 x 2.8
- Dominant Wavelength (nm): Red (619-624) Green (520-540) Blue (460-480)
- Luminous Intensity (mcd) Red (355-900) Green (560-1400) Blue (180-505)
- Lead-Free
- Viewing Angle: 120 degree
- RoHS Compliant

APPLICATIONS

- Full-Color Video Screen
- Decorative lighting
- Amusement



Absolute Maximum Ratings ($T_A = 25^{\circ}C$)

74	Cumbal	Ab					
Items	Symbol	R	G	В	Unit		
Forward Current Note 1	I _F	50	25	25	mA		
Peak Forward Current Note 2	I _{FP}	200	100	100	mA		
Reverse Voltage	V _R	5	5	5	V		
Power Dissipation	P _D	130	100	100	mW		
Operation Temperature	T _{opr}	-40 ~ +100			°C		
Storage Temperature	T _{stg}		°C				
Junction Temperature	T,	110	110	110	°C		
Junction/ambient 1 chip on	R _{THJA}	450	400	450	°C/W		
Junction/ambient 3 chips on	R _{THJA}	650	580	680	°C/W		
Junction/solder point 1 chip on	R _{THJS}	300	280	300	°C/W		
Junction/solder point 3 chips on	R _{THJS}	450	430	480	°C/W		

Note:

1. Single-color light.

2. Pulse width ≤ 0.1 msec, duty $\leq 1/10$.

Typical Electrical & Optical Characteristics $(T_A = 25^{\circ}C)$

Characteristics	Condition	Symbol				
			R	G	В	Unit
Wavelength at peak emission	I _F = 20 mA	$\lambda_{_{PEAK}}$	630	527	470	nm
Dominant Wavelength	$I_{F} = 20 \text{ mA}$	$\lambda_{_{ m DOM}}$	619~624	520~540	460~480	nm
Spectral bandwidth at 50% $\mathrm{I_{\tiny REL}}$ max	$I_{F} = 20 \text{ mA}$	Δλ	24	38	28	nm
Viewing Angle at 50% $\rm I_v$	$I_{F} = 20 \text{ mA}$	201⁄2	120	120	120	deg
Forward Voltage	$I_{F} = 20 \text{ mA}$	$V_{F(avg)}$	2.0	3.2	3.2	V
		V _{F(max)}	2.6	4.0	4.0	V
Luminous Intensity	$I_{F} = 20 \text{ mA}$	I _{V(min)}	355	560	180	mcd
		$\mathbf{I}_{V(avg)}$	550	850	320	mcd
Reverse Current (max)	$V_{R} = 5 V$	I _R	10	10	10	μA



Intensity Bin Limit ($I_F = 20 \text{ mA}$)

Red						
Bin Code	Min.(mcd)	Max.(mcd)				
Н	355	450				
J	450	560				
к	560	710				
М	710	900				

Green						
Bin Code	Min.(mcd)	Max.(mcd)				
К	560	710				
М	710	900				
Ν	900	1120				
Р	1120	1400				

Blue		
Bin Code	Bin Code Min.(mcd)	
E	180	224
F	224	280
G	280	355
Н	355	450
j	450	505

Tolerance of measurement of luminous intensity is $\pm 10\%$

Color Bin Limit ($I_F = 20 \text{ mA}$)

Red		
Bin Code	Min.(nm)	Max.(nm)
RB	619	624

Bin Code	Min.(nm)	Max.(nm)
G7	520	525
G8	525	530
G9	530	535
Ga	535	540

Blue		
Bin Code	Min.(nm)	Max.(nm)
B3	460	465
B4	465	470
B5	470	475
B6	475	480

Tolerance of measurement of dominant wavelength is ± 1 nm

Copyright © 2009 Cree, Inc. All rights reserved. The information in this document is subject to change without notice. Cree and the Cree logo are registered trademarks of Cree, Inc.

Cree, Inc. 4600 Silicon Drive Durham, NC 27703 USA Tel: +1.919.313.53700 Fax: +1.919.313.5778 www.cree.com/ledlamps



Order Code Table*

Kit Number		Luminous Int	tensity (mcd)	Dominant Wavelength (nm)				
	Color	Min.	Max.	Color Bin	Min. (nm)	Color Bin	Max. (nm)	Package
CLV1A-FKB-CHMKPEjBB7a363	Red	355	900	RB	619	RB	624	Reel
	Green	560	1400	G7	520	Ga	540	Reel
	Blue	180	505	B3	460	B6	480	Reel
	Red	355	900	RB	619	RB	624	Reel
CLV1A-FKB-CHMKPEHBB7a463	Green	560	1400	G7	520	Ga	540	Reel
	Blue	180	450	B4	465	B6	480	Reel
	Red	Any 1 Intensity bin f	rom H(355) - K(710)	RB	619	RB	624	Reel
CLV1A-FKB-CH1K1E1BB7R3S3	Green	Any 1 Intensity bin fr	Any 1 hue bin from G7(520) - Ga(540)				Reel	
	Blue	Any 1 Intensity bin f	Any 1 hue bin from B3(460) - B5(475)				Reel	
	Red	Any 1 Intensity bin f	RB	619	RB	624	Reel	
CLV1A-FKB-CH1K1E1BB7R4S3	Green	Any 1 Intensity bin fr	Any 1 hue bin from G7(520) - Ga(540)				Reel	
	Blue	Any 1 Intensity bin f	rom E(180) - G(355)	Any 1 h	ue bin from	B4(465) -	Max. (nm) 624 540 480 624 540 480 624 540 624 540 624 540 624	Reel
	Red	Any 1 Intensity bin f	rom J(450) - M(900)	RB	619	RB	624	Reel
CLV1A-FKB-CJ1M1F1BB7R3S3	Green	Any 1 Intensity bin fr	Any 1 hue bin from G7(520) - Ga(540)				Reel	
	Blue	Any 1 Intensity bin f	rom F(224) - H(450)	Any 1 h	ue bin from	n B3(460) -	B5(475)	Reel
	Red	Any 1 Intensity bin f	rom J(450) - M(900)	RB	619	RB	624	Reel
CLV1A-FKB-CJ1M1F1BB7R4S3	Green	Any 1 Intensity bin fr	Any 1 hue bin from G7(520) - Ga(540)			Reel		
	Blue	Any 1 Intensity bin f	Any 1 h	ue bin from	n B4(465) -	B6(480)	Reel	
	Red	Any 1 Intensity bin f	rom K(560) - M(900)	RB	619	RB	624	Reel
CLV1A-FKB-CK1N1G1BB7R4S3	Green	Any 1 Intensity bin fr	Any 1 hue bin from G7(520) - Ga(540)				Reel	
	Blue	Any 1 Intensity bin f	from G(280) - j(505)	Any 1 h	ue bin from	B4(465) -	B6(480)	Reel

Notes:

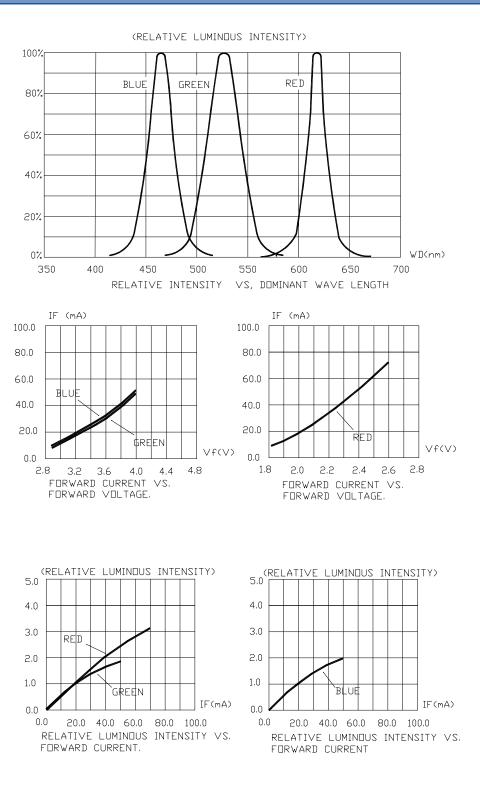
- The above kit numbers represent the order codes which include multiple intensity-bin and color-bin codes. Only one intensity-bin code and one color-bin code will be shipped on each reel. Single intensity-bin code and single color-bin code will be orderable in certain quantities. For example, any 1 intensity bin from H K means only 1 intensity bin (H or J or K) will be shipped by Cree. For example, any 1 color bin from G7 Ga means only 1 color bin (G7 or G8 or G9 or Ga) will be shipped by Cree.
- 2. Please refer to the "Cree LED Lamp Reliability Test Standards" document for reliability test conditions.
- 3. Please refer to the "Cree LED Lamp Soldering & Handling" document for information about how to use this LED product safely.

CLD-CT874.002

4



Graphs



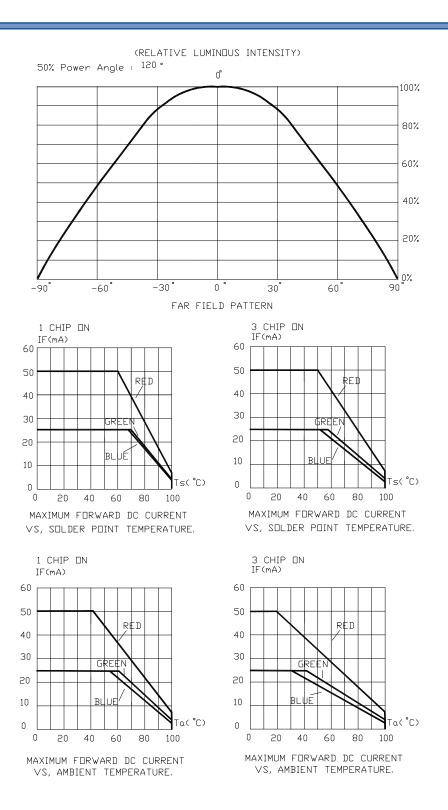
The above data are collected from statistical figures which do not necessarily correspond to the actual parameters of each single LED. Hence, these data will be changed without further notice.

Copyright © 2009 Cree, Inc. All rights reserved. The information in this document is subject to change without notice. Cree and the Cree logo are registered trademarks of Cree, Inc.

Cree, Inc. 4600 Silicon Drive Durham, NC 27703 USA Tel: +1.919.313.5300 Fax: +1.919.313.5778 www.cree.com/ledlamps



Graphs



The above data are collected from statistical figures which do not necessarily correspond to the actual parameters of each single LED. Hence, these data will be changed without further notice.

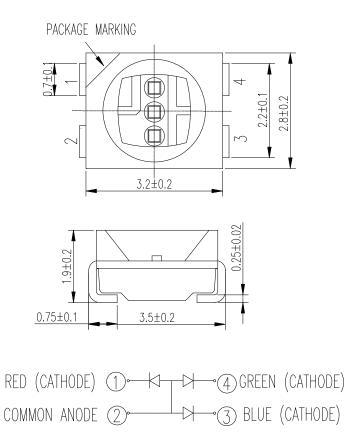
Copyright © 2009 Cree, Inc. All rights reserved. The information in this document is subject to change without notice. Cree and the Cree logo are registered trademarks of Cree, Inc.

Cree, Inc. 4600 Silicon Drive Durham, NC 27703 USA Tel: +1.919.313.5300 Fax: +1.919.313.5778 www.cree.com/ledlamps



Mechanical Dimensions

All dimensions are in mm.



Notes

RoHS Compliance

The levels of environmentally sensitive, persistent biologically toxic (PBT), persistent organic pollutants (POP), or otherwise restricted materials in this product are below the maximum concentration values (also referred to as the threshold limits) permitted for such substances, or are used in an exempted application, in accordance with EU Directive 2002/95/EC on the restriction of the use of certain hazardous substances in electrical and electronic equipment (RoHS), as amended through April 21, 2006.

Vision Advisory Claim

Users should be cautioned not to stare at the light of this LED product. The bright light can damage the eye.

Copyright © 2009 Cree, Inc. All rights reserved. The information in this document is subject to change without notice. Cree and the Cree logo are registered trademarks of Cree, Inc.

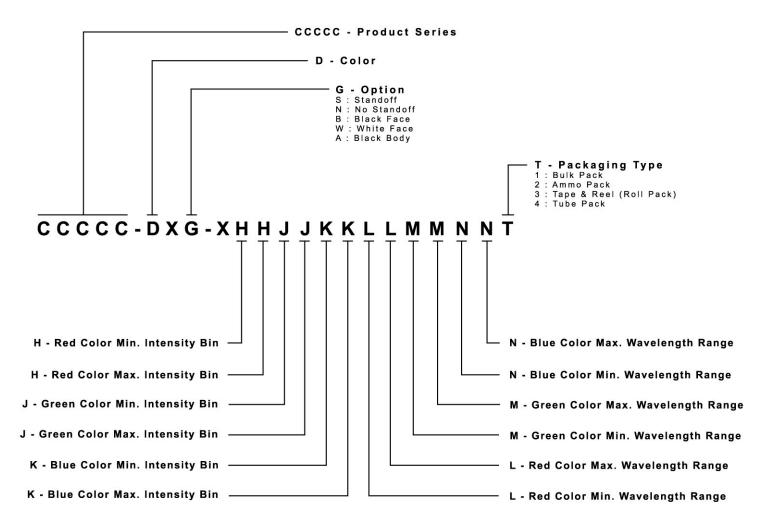
Cree, Inc. 4600 Silicon Drive Durham, NC 27703 USA Tel: +1.919.313.5778 Fax: +1.919.313.5778 www.cree.com/ledlamps



Kit Number System

Cree LED lamps are tested and sorted into performance bins. A bin is specified by ranges of color, forward voltage, and brightness. Sorted LEDs are packaged for shipping in various convenient options. Please refer to the "Cree LED Lamp Packaging Standard" document for more information about shipping and packaging options.

Cree LEDs are sold by order codes in combinations of bins called kits. Order codes are configured in the following manner:

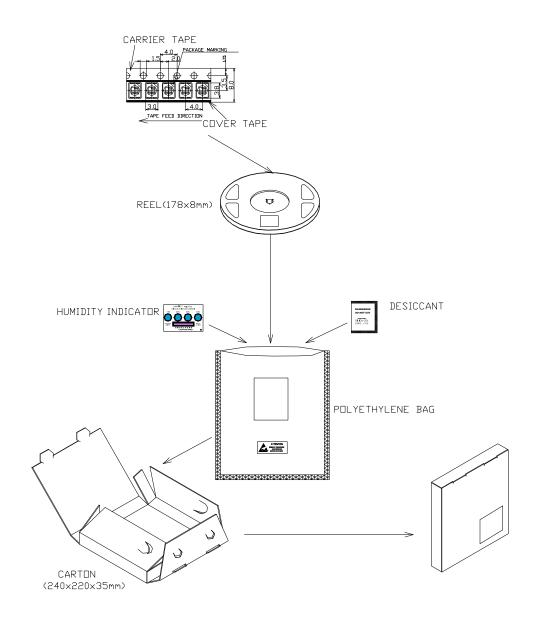


Cree, Inc. 4600 Silicon Drive Durham, NC 27703 USA Tel: +1.919.313.5778 Fax: +1.919.313.5778 www.cree.com/ledlamps



Package

- The boxes are not water resistant and they must be kept away from water and moisture.
- The LEDs are packed in cardboard boxes after packaging in normal or anti-electrostatic bags.
- Cardboard boxes will be used to protect the LEDs from mechanical shocks during transportation.
- The reel pack is applied in SMD LED.
- Max 2000 pcs per reel.



Copyright © 2009 Cree, Inc. All rights reserved. The information in this document is subject to change without notice. Cree and the Cree logo are registered trademarks of Cree, Inc.

Cree, Inc. 4600 Silicon Drive Durham, NC 27703 USA Tel: +1.919.313.5778 Fax: +1.919.313.5778 www.cree.com/ledlamps